AMP CT

TE Internal #: 3-292173-6

PCB Mount Header, Right Angle, Wire-to-Board, 6 Position, 2 mm [. 079 in] Centerline, Partially Shrouded, Tin, Surface Mount, Power &

Signal, AMP CT


View on TE.com >



Connectors > PCB Connectors > PCB Headers & Receptacles > AMP COMMON TERMINATION HEADERS











PCB Connector Assembly Type: PCB Mount Header

PCB Mount Orientation: Right Angle
Connector System: Wire-to-Board

Number of Positions: 6
Number of Rows: 1

All AMP COMMON TERMINATION HEADERS (33)

Compatible With Approved Standards Products

Features

Electrical Characteristics

Operating Voltage	125 VDC
Dimensions	
Connector Width	9 mm[.354 in]
PCB Thickness (Recommended)	.8 mm[.031 – .063 in]
Connector Height	5.8 mm[.228 in]
Connector Length	13.8 mm[.543 in]
Packaging Features	
Packaging Quantity	500
Packaging Method	Box, Tape
Industry Standards	
Compatible With Agency/Standards Products	UL, CSA

UL E28476, CSA LR7189



UL Flammability Rating	UL 94V-0
Operation/Application	
Assembly Process Feature	Pick and Place Cover
Circuit Application	Power & Signal
Mechanical Attachment	
Panel Mount Feature	With
Mating Retention	Without
Mating Alignment Type	Polarization
PCB Mount Retention Type	Solder Peg
PCB Mount Retention	With
PCB Mount Alignment	Without
Connector Mounting Type	Board Mount
Mating Alignment	With
Termination Features	
Termination Post & Tail Diameter	.6 mm[.024 in]
Termination Method to PCB	Surface Mount
Contact Features	
Mating Pin Diameter	.6 mm[.024 in]
PCB Contact Termination Area Plating Material Thickness	1 – 2 μm[39.37 – 78.73 μin]
Contact Shape & Form	Round
Contact Layout	Inline
Contact Mating Area Length	4.2 mm[.165 in]
Contact Base Material	Brass
PCB Contact Termination Area Plating Material	Tin
Contact Mating Area Plating Material	Tin
Contact Type	Pin
Contact Current Rating (Max)	4 A
Housing Features	
Housing Material	6T PA(GF)
Centerline (Pitch)	2 mm[.079 in]
Product Type Features	
PCB Connector Assembly Type	PCB Mount Header



Connector System	Wire-to-Board
Header Type	Partially Shrouded
Sealable	No
Connector & Contact Terminates To	Printed Circuit Board
Configuration Features	
PCB Mount Orientation	Right Angle
Number of Positions	6
Number of Rows	1
Body Features	
Primary Product Color	Natural
Usage Conditions	
Operating Temperature Range	-40 - 105 °C[-40 - 221 °F]
Other	

Compliant

Compliant

Product Compliance

EU RoHS Compliance

EU ELV Compliance

For compliance documentation, visit the product page on TE.com>

EU RoHS Directive 2011/65/EU	Compliant
EU ELV Directive 2000/53/EC	Compliant
China RoHS 2 Directive MIIT Order No 32, 2016	No Restricted Materials Above Threshold
EU REACH Regulation (EC) No. 1907/2006	Current ECHA Candidate List: JUNE 2024 (241) Candidate List Declared Against: JUNE 2024 (241) Does not contain REACH SVHC
Halogen Content	Low Halogen - Br, Cl, F, I < 900 ppm per homogenous material. Also BFR/CFR/PVC Free
Solder Process Capability	Reflow solder capable to 245°C

Product Compliance Disclaimer

This information is provided based on reasonable inquiry of our suppliers and represents our current actual knowledge based on the information they provided. This information is subject to change. The part numbers that TE has identified as EU RoHS compliant have a maximum concentration of 0.1% by weight in homogenous materials for lead, hexavalent chromium, mercury, PBB, PBDE, DBP, BBP, DEHP, DIBP, and 0.01% for cadmium, or qualify for an exemption to these limits as defined in the Annexes of Directive 2011/65/EU (RoHS2). Finished electrical and electronic equipment products will be CE marked as required by Directive 2011/65/EU. Components may not be CE marked. Additionally, the part



numbers that TE has identified as EU ELV compliant have a maximum concentration of 0.1% by weight in homogenous materials for lead, hexavalent chromium, and mercury, and 0.01% for cadmium, or qualify for an exemption to these limits as defined in the Annexes of Directive 2000/53/EC (ELV). Regarding the REACH Regulation, the information TE provides on SVHC in articles for this part number is based on the latest European Chemicals Agency (ECHA) 'Guidance on requirements for substances in articles' posted at this URL: https://echa.europa.eu/guidance-documents/guidance-on-reach


Compatible Parts








Also in the Series | AMP CT



Connector Contacts(8)




Connector Hardware(46)



PCB Headers & Receptacles(756)



Wire-to-Board Connector Assemblies & Housings(255)

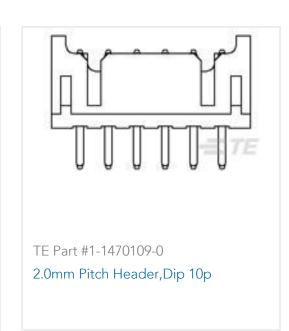


Customers Also Bought





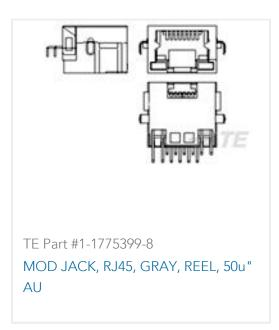




PCB Mount Header, Right Angle, Wire-to-Board, 6 Position, 2 mm [.079 in] Centerline, Partially Shrouded, Tin, Surface Mount, Power & Signal, AMP CT









TE Part #2339718-3 TIMER CONTACT, PCB APPLICATION, L.P.

TE Part #7-1423008-0 T92S7D14-24-01

Documents

CAD Files

3D PDF

3D

Customer View Model

ENG_CVM_CVM_3-292173-6_B.2d_dxf.zip

English

Customer View Model

ENG_CVM_CVM_3-292173-6_B.3d_igs.zip

English

Customer View Model

ENG_CVM_CVM_3-292173-6_B.3d_stp.zip

English

By downloading the CAD file I accept and agree to the **Terms and Conditions** of use.

Product Specifications

Product Specification

English

AMP COMMON TERMINATION (CT), CONNECTOR, 2mm PITCH, M/T TYPE, LEAD FREE VERSION

Japanese

Product Specification

Japanese

Agency Approvals

CSA Certificate

English

CSA Certificate

English

PCB Mount Header, Right Angle, Wire-to-Board, 6 Position, 2 mm [.079 in] Centerline, Partially Shrouded, Tin, Surface Mount, Power & Signal, AMP CT

