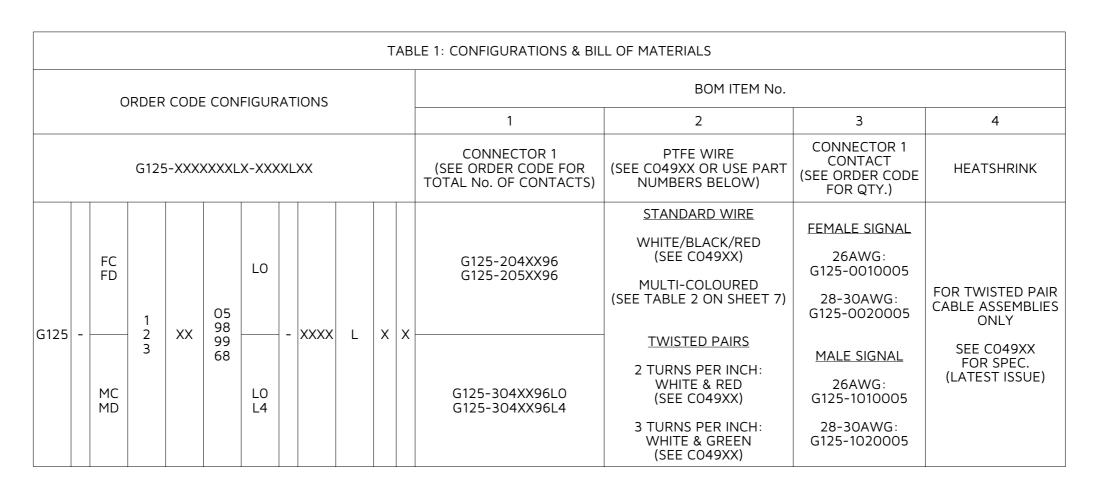
IF IN DOUBT - ASK

 $\overline{}$

NOT TO SCALE

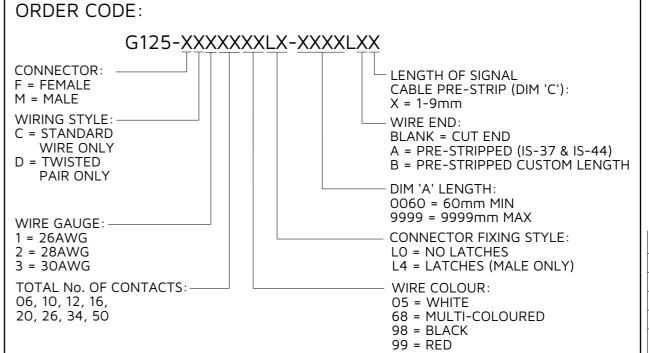
THIRD ANGLE PROJECTION

ALL DIMENSIONS IN mm



NOTES

- FOR COMPLETE SPECIFICATION, INCLUDING WIRE TYPE AND GAUGE SEE COMPONENT SPECIFICATIONS C125XX & C049XX (LATEST ISSUES).
- 2. FOR POTTING COMPOUND AND WIRE TYPE SEE CO49XX COMPONENT SPECIFICATION.
- 3. SEE SHEET 7 FOR ASSEMBLIES WITH STANDARD WIRING CONFIGURATIONS.
- 4. SEE SHEET 8 FOR ASSEMBLIES WITH TWISTED PAIR WIRING CONFIGURATIONS.
- . SEE SHEET 10 FOR HARDWARE FIXING INFORMATION.
- 6. FOR ALL HOUSING DIMENSIONS, SEE RESPECTIVE DRAWINGS FOR BOM ITEM 1.
- 7. CABLE ASSEMBLIES ARE BULK PACKED IN BAGS.
- 8. CUSTOM LENGTH CABLE ASSEMBLIES CAN BE PRODUCED FROM 60mm TO 9999mm. CABLE LENGTH LESS THAN 60mm IS POSSIBLE, BUT MUST BE ENQUIRED.
- 9. FOR TWISTED PAIR CABLE ASSEMBLIES USE '05' (WHITE) WIRE COLOUR IN ORDER CODE.
- 10. AN ASSEMBLY WITH NO STRIPPED CABLE WITH HAVE THE LAST TWO CHARACTERS OF THE PART NUMBER BLANK (I.E. G125-XXXXXXXLX-XXXXL).



ı	ı	ı	ı	
RTP	2	12.06.24	33917	
NAME	ISS.	DATE	CN/CO	
APPROVED: R.PORTLOCK				
CHECKED: A.BOXALL				
DRAWN:		R.PORTLOCK		
ASSEMBLY DRG:				

www.harwin.com

TOLERANCES

X. = ± 1 mm

X.X = ± 0.50 mm

X.XX = ± 0.20 mm

X.XXX = ± 0.01 mm

ANGLES = $\pm 5^{\circ}$

UNLESS STATED

INFORMATION OR DESCRIPTIVE
MATTER SET OUT HEREON ARE
CONFIDENTIAL AND COPYRIGHT
PROPERTY OF THE HARWIN GROUP
AND MUST NOT BE DISCLOSED,
LOANED, COPIED OR USED FOR
MANUFACTURING, TENDERING OR FOR
ANY OTHER PURPOSE WITHOUT THEIR
WRITTEN PERMISSION.

THIS DRAWING AND ANY

SEE ABOVE

MATERIAL:

GECKO LATCHED
SINGLE-ENDED CABLE ASSEMBLY

DRAWING NUMBER:

G125-XXXXXXXLX-XXXXLXX

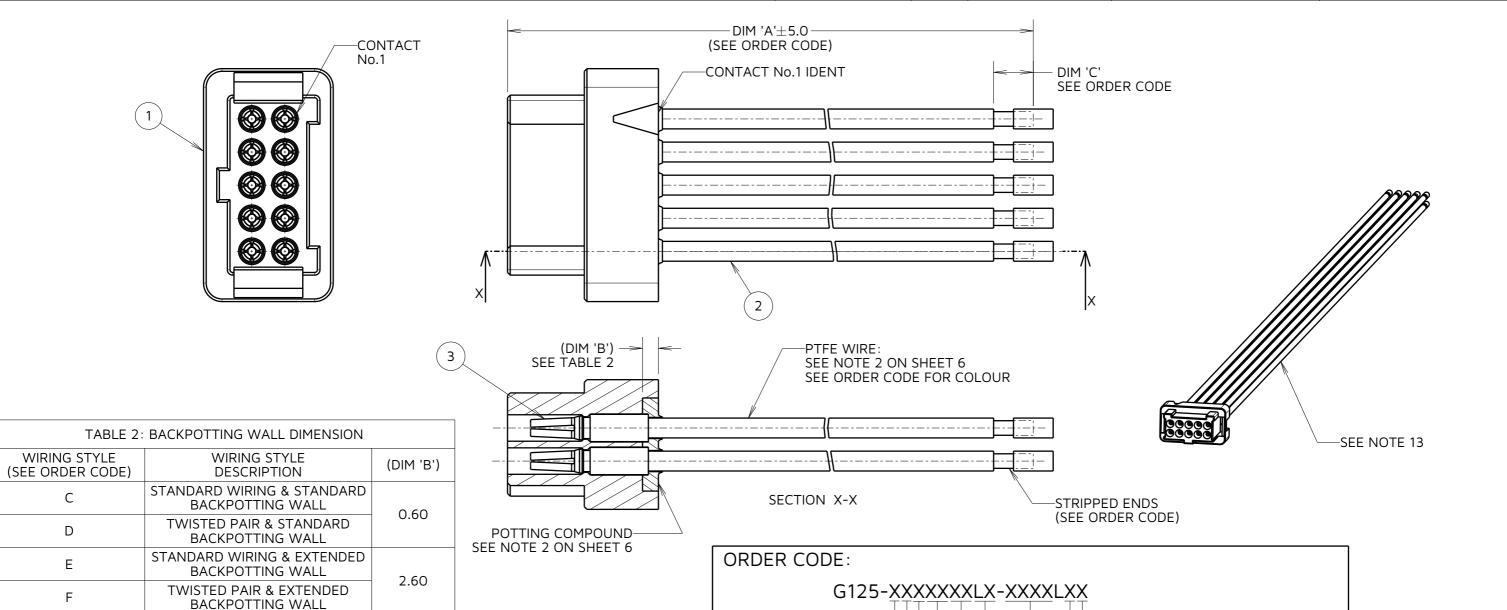
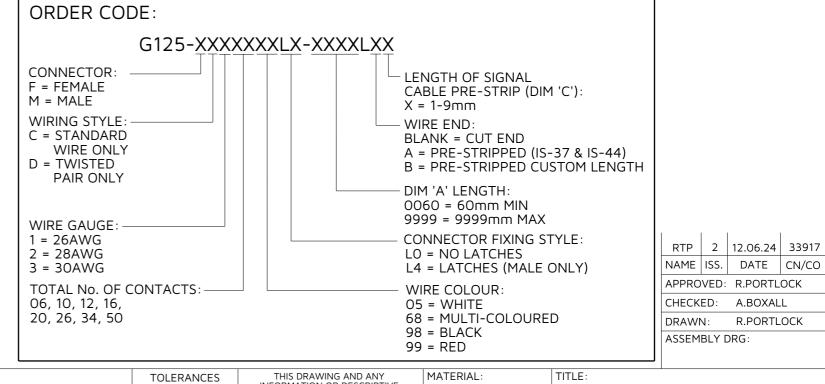


TABLE 3: MULTI-COLOURED WIRING CONVENTION		
CONTACT No.	WIRE COLOUR	
1	BLACK	
2	BROWN	
3	RED	
4	ORANGE	
5	YELLOW	
6	GREEN	
7	BLUE	
8	VIOLET	
9	GREY	
10	WHITE	

WIRE COLOURS REPEAT IN ABOVE ORDER FOR CONNECTOR ASSEMBLIES OVER 10 CONTACTS. **EXAMPLE SHOWN: FEMALE** STANDARD WIRING G125-FC11005L0-0150LB2

- 11. FOR POSSIBLE COMBINATIONS, SEE BOM TABLE ON SHEET 6. 12. ASSEMBLY SHOWN FOR ILLUSTRATIVE PURPOSES ONLY.
 - SEE ORDER CODE FOR PART NUMBER.



www.harwin.com

 $\begin{array}{c} \text{X. = } \pm 1\text{mm} \\ \text{X.X = } \pm 0.50\text{mm} \\ \text{X.XX = } \pm 0.20\text{mm} \end{array}$ $X.XXX = \pm 0.01$ mm

ANGLES = $\pm 5^{\circ}$

UNLESS STATED

INFORMATION OR DESCRIPTIVE MATTER SET OUT HEREON ARE CONFIDENTIAL AND COPYRIGHT PROPERTY OF THE HARWIN GROUP AND MUST NOT BE DISCLOSED LOANED, COPIED OR USED FOR MANUFACTURING, TENDERING OR FOR ANY OTHER PURPOSE WITHOUT THEIR

WRITTEN PERMISSION.

NOT TO SCALE

THIRD ANGLE PROJECTION

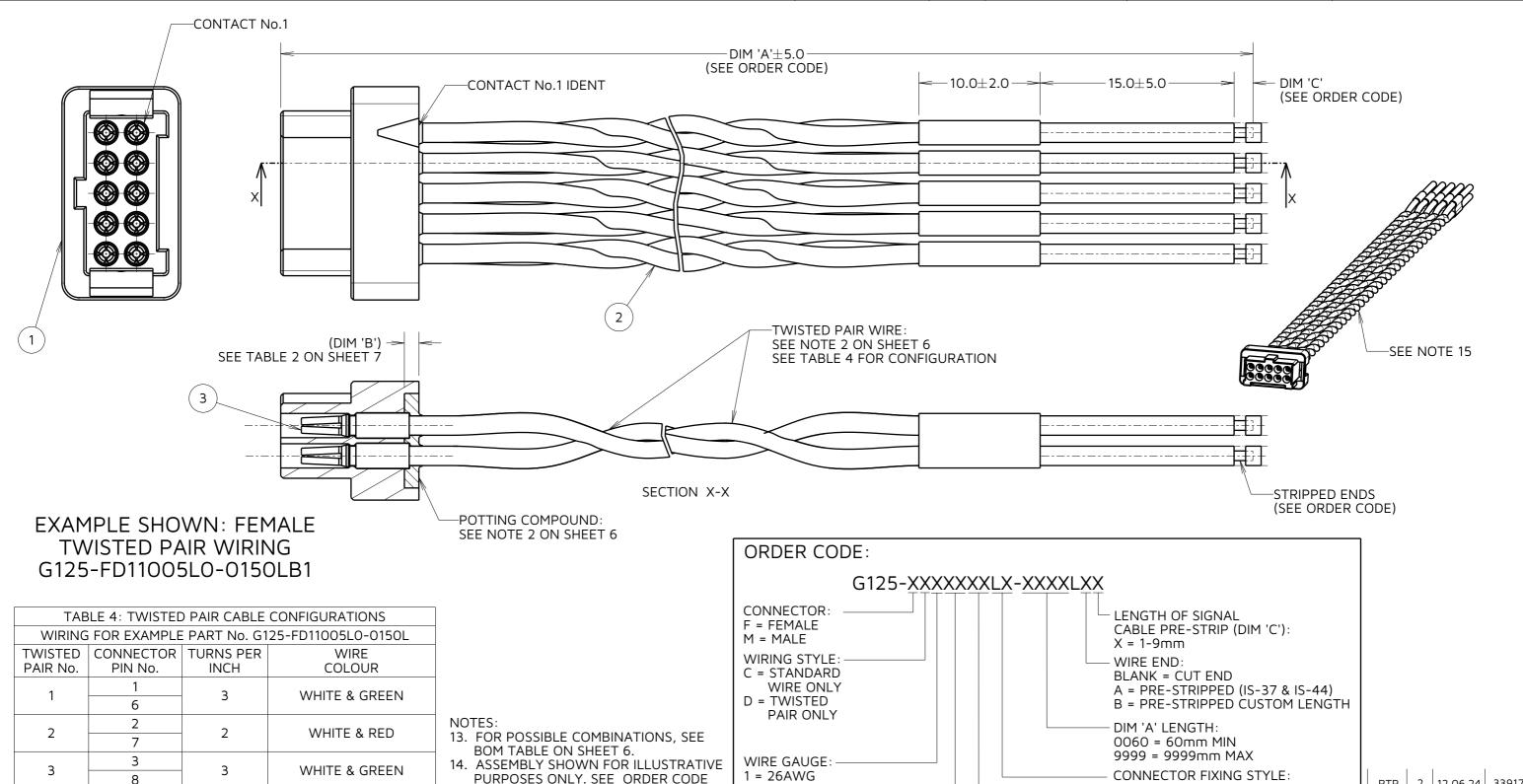
ALL DIMENSIONS IN mm

SEE SHEET 6

GECKO LATCHED SINGLE-ENDED CABLE ASSEMBLY

DRAWING NUMBER:

G125-XXXXXXXXLX-XXXXLXX



FOR CONNECTORS WITH MORE THAN 10 SIGNAL CONTACTS, CONTINUE TWIST & CABLE PIN OUT CONVENTION IN THE SAME PATTERN.

2

9

5

5

WHITE & RED

WHITE & GREEN

(I.E. TWISTED PAIR BETWEEN CONTACT X & CONTACT X)

SEE BILL OF MATERIALS TABLE ON SHEET 6 FOR TWISTED PAIR PART NUMBERS.

- PURPOSES ONLY. SEE ORDER CODE FOR PART NUMBER.
- 15. TWISTED PAIR ASSEMBLIES SUPPLIED WITH HEATSHRINK TO PREVENT PAIRS UNTWISTING.

1 = 26AWG CONNECTOR FIXING STYLE: LO = NO LATCHES 2 = 28AWGNAME ISS. 3 = 30AWGL4 = LATCHES (MALE ONLY) APPROVED: R.PORTLOCK TOTAL No. OF CONTACTS: WIRE COLOUR: 06, 10, 12, 16, 05 = WHITE20, 26, 34, 50 68 = MULTI-COLOURED DRAWN: 98 = BLACK ASSEMBLY DRG: 99 = RED

TOLERANCES $\begin{array}{c} \text{X. = } \pm 1\text{mm} \\ \text{X.X = } \pm 0.50\text{mm} \\ \text{X.XX = } \pm 0.20\text{mm} \end{array}$

www.harwin.com

 $X.XXX = \pm 0.01$ mm ANGLES = $\pm 5^{\circ}$

UNLESS STATED

THIS DRAWING AND ANY INFORMATION OR DESCRIPTIVE MATTER SET OUT HEREON ARE CONFIDENTIAL AND COPYRIGHT PROPERTY OF THE HARWIN GROUP AND MUST NOT BE DISCLOSED LOANED, COPIED OR USED FOR MANUFACTURING, TENDERING OR FOR ANY OTHER PURPOSE WITHOUT THEIR WRITTEN PERMISSION.

MATERIAL:

SEE SHEET 6

THIRD ANGLE PROJECTION

ALL DIMENSIONS IN mm

GECKO LATCHED SINGLE-ENDED CABLE ASSEMBLY

DRAWING NUMBER:

G125-XXXXXXXXLX-XXXXLXX

2 | 12.06.24 | 33917

DATE

A.BOXALL

R.PORTLOCK

IF IN DOUBT - ASK

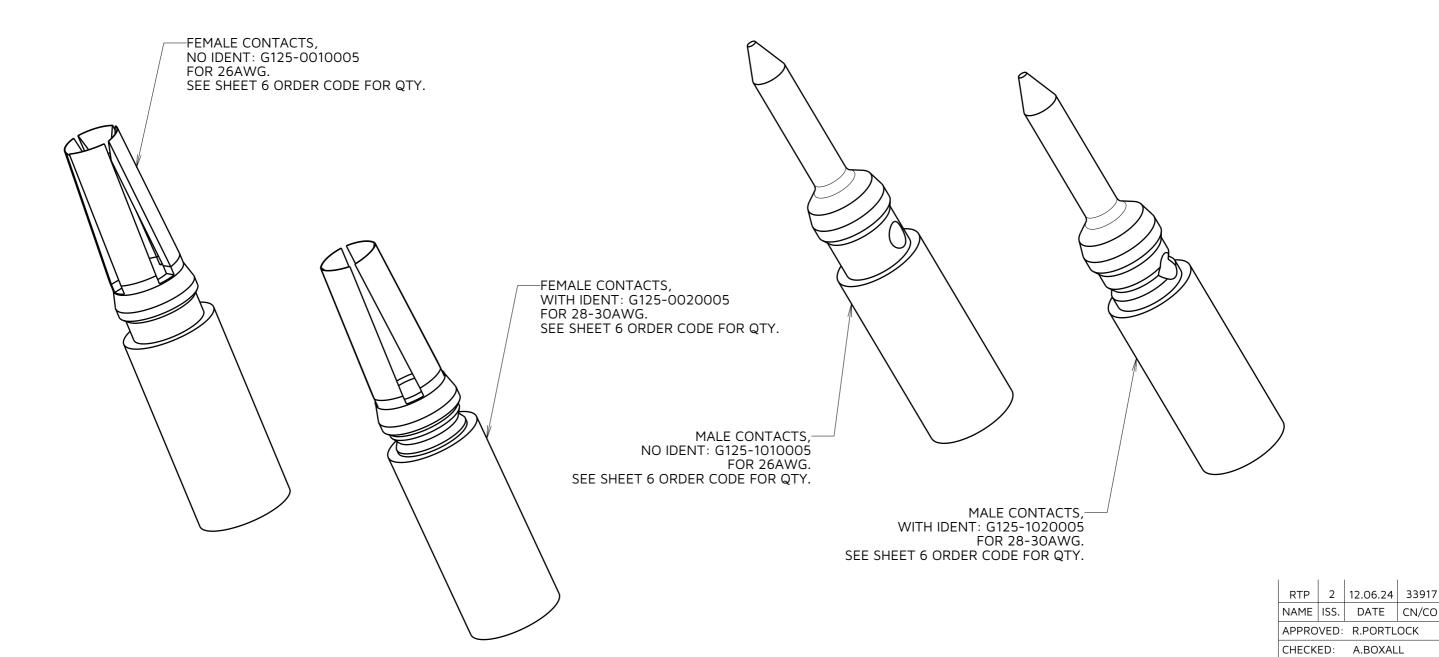
<u>(2</u>

OT TO SCALE

THIRD ANGLE PROJECTION

ALL DIMENSIONS IN mm

CONTACT IDENTIFICATION



www.harwin.com

TOLERANCES

X. = ±1mm X.X = ±0.50mm X.XX = ±0.20mm X.XXX = ±0.01mm

ANGLES = $\pm 5^{\circ}$ UNLESS STATED THIS DRAWING AND ANY
INFORMATION OR DESCRIPTIVE
MATTER SET OUT HEREON ARE
CONFIDENTIAL AND COPYRIGHT
PROPERTY OF THE HARWIN GROUP
AND MUST NOT BE DISCLOSED,
LOANED, COPIED OR USED FOR
MANUFACTURING, TENDERING OR FOR
ANY OTHER PURPOSE WITHOUT THEIR

WRITTEN PERMISSION.

MATERIAL:

SEE SHEET 6

_E:

GECKO LATCHED
SINGLE-ENDED CABLE ASSEMBLY

DRAWN:

ASSEMBLY DRG:

DRAWING NUMBER:

G125-XXXXXXXLX-XXXXLXX

9 0

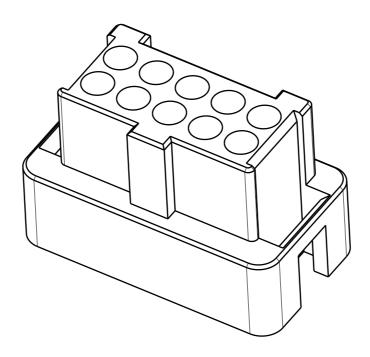
R.PORTLOCK

THIRD ANGLE PROJECTION

ALL DIMENSIONS IN mm

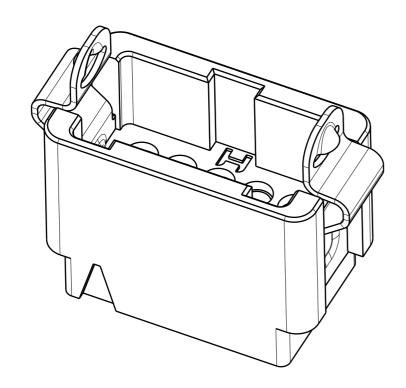
FIXING STYLES

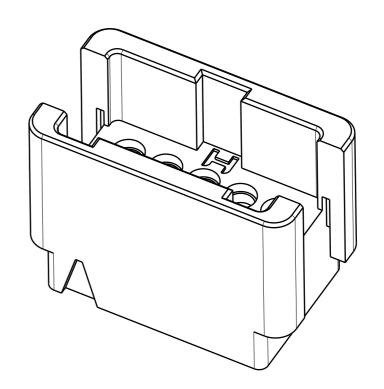
LO - FEMALE EXAMPLE: G125-2041096



L4 - MALE ONLY EXAMPLE: G125-3041096L4







2 | 12.06.24 | 33917 APPROVED: R.PORTLOCK R.PORTLOCK DRAWN: ASSEMBLY DRG:

16. SEE BILL OF MATERIALS TABLE ON SHEET 6 AND ORDER CODE FOR FIXING IDENTIFICATION.

www.harwin.com

TOLERANCES

 $\begin{array}{c} \text{X.} = \pm 1 \text{mm} \\ \text{X.X} = \pm 0.50 \text{mm} \\ \text{X.XX} = \pm 0.20 \text{mm} \end{array}$

 $X.XXX = \pm 0.01mm$ ANGLES = $\pm 5^{\circ}$ UNLESS STATED

THIS DRAWING AND ANY INFORMATION OR DESCRIPTIVE MATTER SET OUT HEREON ARE CONFIDENTIAL AND COPYRIGHT PROPERTY OF THE HARWIN GROUP AND MUST NOT BE DISCLOSED, LOANED, COPIED OR USED FOR MANUFACTURING, TENDERING OR FOR ANY OTHER PURPOSE WITHOUT THEIR

WRITTEN PERMISSION.

MATERIAL:

SEE SHEET 6

GECKO LATCHED SINGLE-ENDED CABLE ASSEMBLY

DRAWING NUMBER:

G125-XXXXXXXLX-XXXXLXX