2309413-1 ACTIVE

DDR4 DIMM

TE Internal #: 2309413-1

Small Outline (SO), 9.2 mm [.362 in] Stack Height, Right Angle Module Orientation, 260 Position, DDR4 DIMM, SO DIMM Sockets

View on TE.com >



Connectors > Socket Connectors > Memory Sockets > SO DIMM Sockets > DDR4 SO DIMM Sockets



DRAM Type: Small Outline (SO)
Stack Height: 9.2 mm [.362 in]
Module Orientation: Right Angle

Number of Positions: 260

Centerline (Pitch): .5 mm, 7.3 mm [.02 in]

All DDR4 SO DIMM Sockets (39)

Features

Product Type Features

Product Type reatures	
Connector & Contact Terminates To	Printed Circuit Board
Connector System	Cable-to-Board
DRAM Type	Small Outline (SO)
Configuration Features	
Number of Keys	1
Number of Rows	2
Module Orientation	Right Angle
Number of Positions	260
Electrical Characteristics	
DRAM Voltage	1.2 V
Signal Characteristics	
SGRAM Voltage	1.2 V
Body Features	
Retention Post Location	Both Ends

Stainless Steel

High Temperature Thermoplastic

Retention Post Material

Latch Material



Module Key Type	Offset Left
Ejector Type	Locking
Ejector Location	Both Ends
Connector Profile	High
	Tilgii
Contact Features	
Contact Current Rating (Max)	.5 A
Contact Underplating Material	Nickel
Memory Socket Type	Memory Card
Contact Base Material	Copper Alloy
PCB Contact Termination Area Plating Material	Gold Flash
Contact Mating Area Plating Material	Gold Flash
Termination Features	
Insertion Style	Cam-In
Termination Method to PCB	Surface Mount
Mechanical Attachment	
Connector Mounting Type	Board Mount
Mating Alignment Type	Standard Keying
PCB Mount Retention Type	Solder Peg
PCB Mount Retention	With
Housing Features	
Housing Material	High Temperature Thermoplastic
Housing Color	Black
Centerline (Pitch)	.5 mm, 7.3 mm[.02 in]
Centerline (Pitch) Dimensions	.5 mm, 7.3 mm[.02 in]
	.5 mm, 7.3 mm[.02 in] 9.2 mm[.362 in]
Dimensions	
Dimensions Stack Height	9.2 mm[.362 in]
Dimensions Stack Height Row-to-Row Spacing	9.2 mm[.362 in]
Dimensions Stack Height Row-to-Row Spacing Usage Conditions	9.2 mm[.362 in] 8.2 mm[.322 in]
Dimensions Stack Height Row-to-Row Spacing Usage Conditions Operating Temperature Range	9.2 mm[.362 in] 8.2 mm[.322 in]
Dimensions Stack Height Row-to-Row Spacing Usage Conditions Operating Temperature Range Operation/Application	9.2 mm[.362 in] 8.2 mm[.322 in] -55 – 85 °C[-67 – 185 °F]



Packaging Features

Packaging Quantity	500
Packaging Method	Tape & Reel

Product Compliance

For compliance documentation, visit the product page on TE.com>

EU RoHS Directive 2011/65/EU	Compliant
EU ELV Directive 2000/53/EC	Out of Scope
China RoHS 2 Directive MIIT Order No 32, 2016	No Restricted Materials Above Threshold
EU REACH Regulation (EC) No. 1907/2006	Current ECHA Candidate List: JAN 2025 (247) Candidate List Declared Against: JAN 2025 (247) Does not contain REACH SVHC
Halogen Content	Low Halogen - Br, Cl, F, I < 900 ppm per homogenous material. Also BFR/CFR/PVC Free
Solder Process Capability	Reflow solder capable to 260°C

Product Compliance Disclaimer

This information is provided based on reasonable inquiry of our suppliers and represents our current actual knowledge based on the information they provided. This information is subject to change. The part numbers that TE has identified as EU RoHS compliant have a maximum concentration of 0.1% by weight in homogenous materials for lead, hexavalent chromium, mercury, PBB, PBDE, DBP, BBP, DEHP, DIBP, and 0.01% for cadmium, or qualify for an exemption to these limits as defined in the Annexes of Directive 2011/65/EU (RoHS2). Finished electrical and electronic equipment products will be CE marked as required by Directive 2011/65/EU. Components may not be CE marked. Additionally, the part numbers that TE has identified as EU ELV compliant have a maximum concentration of 0.1% by weight in homogenous materials for lead, hexavalent chromium, and mercury, and 0.01% for cadmium, or qualify for an exemption to these limits as defined in the Annexes of Directive 2000/53/EC (ELV). Regarding the REACH Regulation, the information TE provides on SVHC in articles for this part number is based on the latest European Chemicals Agency (ECHA) 'Guidance on requirements for substances in articles' posted at this URL: https://echa.europa.eu/guidance-documents/guidance-on-reach

Compatible Parts

TE Part # 2309413-6 DDR4 SODIMM 260P 9.2H STD



Also in the Series | DDR4 DIMM









Customers Also Bought




TE Part #1-640445-0 10P MTA156 HDR ASSY FL/STR SN



TE Part #3-641215-4 04P MTA100 HDR ASSY FL/ST 30AU




TE Part #1744439-2 EP2.5 Shrd HDR ASSY 2P VERT, GW



TE Part #1744439-5 EP2.5 Shrd HDR ASSY 5P VERT, GW



TE Part #1932219-1 MJ,INV,1X1,6PNL G,.100"ST,SN



TE Part #1-2176479-3 RA73F 1J 68R1 0.1% 5K RL



TE Part #6-2176562-6 3430 H2 1% 470R 100ppm 1k RL



3430 H2 1% 560R 100ppm 1k RL



TE Part #2154640-4
Herm Blade & Recept assy w/latch & posts

Documents

Product Drawings
DDR4 SODIMM 260P 9.2H STD

English

CAD Files

3D PDF

3D



Customer View Model

ENG_CVM_CVM_2309413-1_1.2d_dxf.zip

English

Customer View Model

ENG_CVM_CVM_2309413-1_1.3d_igs.zip

English

Customer View Model

ENG_CVM_CVM_2309413-1_1.3d_stp.zip

English

By downloading the CAD file I accept and agree to the **Terms and Conditions** of use.

Product Specifications

Application Specification

English